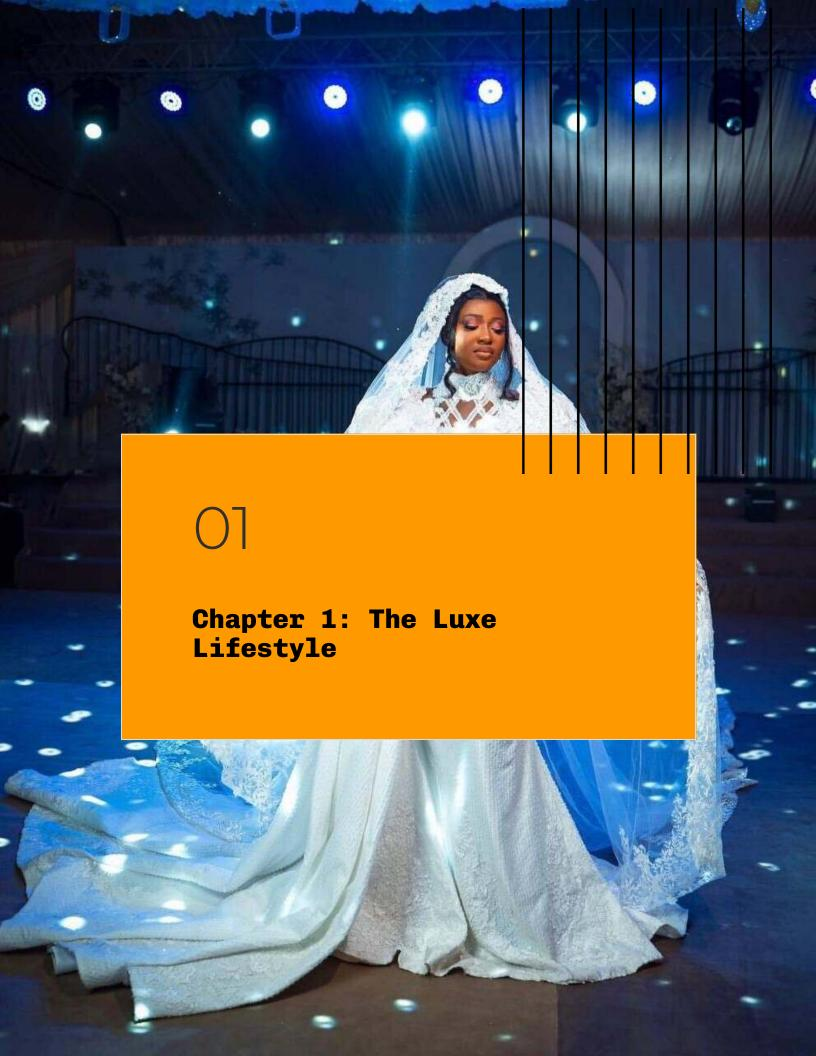
Mastering Luxe:

Advanced Finishing Techniques for Exquisite Wedding Dresses



Table Of Contents

Chapter 1: The Luxe Lifestyle	2
Chapter 2: Hand-Embroidered Detailing	8
Chapter 3: Custom Fabric Selection and	
Treatment	13
Chapter 4: Beaded and Sequined Accents	17
Chapter 5: Luxurious Lining and Underlay Options	22
Chapter 6: Tailored Fit Techniques	26
Chapter 7: Bringing It All Together	30
Practical Guide	



Understanding the Essence of Luxury

Grasping the true nature of luxury in wedding dress design resembles a captivating journey through the intricacies of fabric, detail, and artistry. Luxury transcends mere cost; it embodies an experience, a sentiment, and an emotion intricately stitched into each piece. As fashion designers, it is essential for us to understand this essence to elevate our work beyond just clothing. When brides wear a wedding dress, they should feel surrounded by elegance, sophistication, and a hint of enchantment that only luxury can offer.

Central to luxury is the artistry of hand-embroidered details. This method elevates an ordinary design into an extraordinary work of art. Picture intricate floral patterns flowing gracefully across a satin bodice, where every stitch conveys a deep sense of craftsmanship. The tactile quality of embroidery encourages brides to value the careful work that goes into their gown. As you delve into this technique, think about how each thread can narrate a story, enriching your designs with depth and character. Keep in mind that luxury embodies personalization and exclusivity, so infuse your embroidery with distinctive elements that resonate with the bride's individuality.

Custom fabric selection is a vital element of luxury that can elevate your bridal gowns to extraordinary levels. The choice of fabric can significantly affect the overall appearance and texture of a dress. Consider rich silks, delicate tulle, and luxurious laces that flow elegantly and create a sense of movement. Explore treatments that enhance the fabric's characteristics, such as silk organdy that provides volume without bulk or lace that evokes romance. By selecting the finest materials and knowing how to work with them, you can establish a luxurious foundation for your design to thrive.

Beaded and sequined details add a whimsical touch to luxury wedding wear. These decorations reflect light beautifully, introducing sparkle and elegance to any gown. However, it's important to apply this technique with care. A strategically placed bead can elevate a neckline, while a flow of sequins can create a stunning train.

Seek harmony—excessive embellishment can detract from your design's beauty, while too few can make it appear dull. Aim for the perfect balance where your adornments complement rather than dominate.

Finally, let's not overlook the importance of a tailored fit. Luxury is not only about aesthetics; it's about how a dress feels on the body. A tailored fit ensures that the bride feels confident and comfortable, allowing her to move gracefully on her special day. Incorporate innovative lining and underlay options to add both structure and softness, making every gown a dream to wear. When designers master the fit, the essence of luxury becomes palpable, creating an unforgettable experience for the bride. Embrace these elements, and watch as your creations bloom into exquisite works of art that will be cherished for a lifetime.

The Evolution of Wedding Dress Trends

The journey of wedding dress trends is a whimsical tale that has evolved through centuries, each chapter bursting with creativity and innovation. From the opulent gowns of the Victorian era adorned with lace and intricate embroidery to the sleek silhouettes of modern times, bridal fashion has always been a reflection of societal values, artistic movements, and personal expression. Designers have continuously pushed boundaries, transforming traditional bridal attire into contemporary masterpieces that capture the essence of today's brides. As fashion designers, it's essential to understand this evolution to craft dresses that resonate with the current desires of brides, allowing for a seamless blend of history and modern elegance.

In the early 20th century, the wedding dress was a symbol of status, often featuring lavish fabrics and elaborate embellishments. Think satin, silk, and layers of tulle, all meticulously hand-embroidered with delicate floral motifs. As designers began to experiment with beaded and sequined accents, the wedding gown became a canvas for artistic expression. Brides sought personalization, leading to the rise of bespoke gowns that incorporated unique fabric selections and treatments. As we embrace these luxurious finishing techniques, we not only honor the past but also infuse our designs with a sense of individuality that today's brides crave.

The mid-century brought a shift towards simplicity, with designers like Dior introducing the iconic "New Look," which emphasized a tailored fit and understated elegance. This period saw the emergence of vintage-inspired techniques, where designers revisited the craftsmanship of previous decades while adding their own modern twist. The influence of vintage styles remains strong, as many brides desire gowns that reflect a timeless quality, allowing them to feel both classic and contemporary on their special day. Incorporating luxurious linings and underlays into these designs not only enhances comfort but also elevates the overall aesthetic, making each gown a true work of art.

As we leap into the 21st century, the focus has shifted towards sustainability and innovation. Designers are now exploring innovative textile treatments, utilizing cutting-edge techniques to create stunning gowns that are as conscious as they are beautiful. This evolution has opened up a world of possibilities, allowing for the development of unique wedding gowns that stand out in a sea of sameness. The combination of modern technology with traditional craftsmanship creates a delightful contrast, ensuring that each gown tells a story of elegance and responsibility.

The evolution of wedding dress trends represents a dynamic blend of history, culture, and creativity. As fashion designers, we have the thrilling chance to influence the future of bridal fashion by honoring the past while exploring new possibilities. By perfecting luxurious finishing techniques, intricate hand-embroidery, and tailored fitting methods, we can design stunning wedding dresses that realize brides' dreams and honor the deep traditions of bridal fashion. This journey is ongoing, and with every gown we craft, we contribute a new chapter to this captivating narrative.

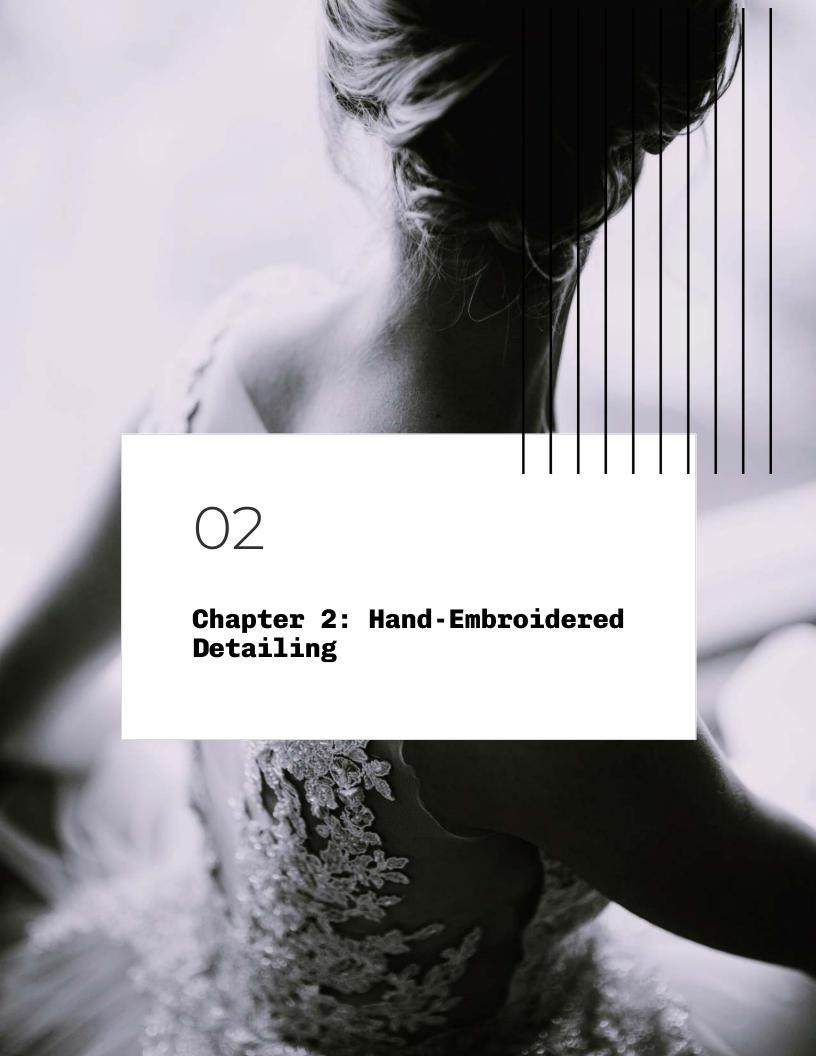
The Role of Finishing Techniques in Luxury Fashion

In the realm of luxury fashion, finishing techniques serve as the enchanting elements that turn a well-crafted dress into an extraordinary masterpiece. For wedding dresses, these techniques transform simple fabric into a captivating piece of art that narrates a story. As fashion designers, grasping the nuances of finishing techniques is crucial, particularly when designing gowns meant to be treasured for a lifetime. The perfect finishing touch can provide that additional brilliance, elevating an already beautiful design into a stunning creation that leaves spectators in awe..

Hand-embroidered detailing is one of the most enchanting aspects of luxury wedding dresses. Picture a gown where every stitch tells a tale of love and devotion, intricately woven into the fabric. This technique allows designers to unleash their creativity, using a variety of threads, beads, and sequins to craft personalized motifs that resonate with the bride's unique story. It's not just about aesthetics; it's about creating an emotional connection. When a bride wears a gown adorned with hand-embroidery, she wears not just a dress but a piece of art that reflects her journey.

Custom fabric selection and treatment are pivotal in the luxury finishing process. Choosing the right fabric can make all the difference in how a dress drapes, feels, and ultimately, how it photographs. Designers should revel in the exploration of luxurious textiles, from sumptuous silks to ethereal tulles. Once the perfect fabric is selected, the treatment phase begins, which can include anything from delicate washes to unique dye techniques. These treatments can result in a fabric that behaves beautifully, allowing for fluid movement and an ethereal appearance that is essential for a wedding day. Beaded and sequined accents add a touch of magic to high-end wedding attire. Picture a gown that sparkles with every move, catching the light like a starry night sky. Using beads and sequins isn't just about decoration; it's all about enhancing the shape and creating a stunning look. Designers play around with size, placement, and how much is used to make sure these details complement the gown instead of overpowering it. When done right, these touches create a gorgeous effect that leaves everyone in awe of the bride's beauty.

Finally, let's celebrate the magic of vintage-inspired techniques! These methods infuse wedding dresses with a timeless charm, making them feel both classic and refreshingly modern. Just imagine the beauty of lace overlays, delicate pintucks, and heirloom-inspired embroidery, transporting a gown to a different era and sparking a wave of nostalgia, all while remaining utterly chic. When paired with innovative textile treatments, designers can craft wedding gowns that truly shine amidst a sea of trends. The luxurious lining and tailored fit ensure that each gown is not just visually stunning but also incredibly comfortable, allowing brides to dance the night away with joy and ease. Embracing these exquisite finishing touches is what empowers designers to truly master the art of creating captivating wedding dresses that enchant everyone!



The Art of Hand Embroidery

Choosing the Right Threads and Fabrics

Choosing the right threads and fabrics is not just a decision; it's the secret to creating a breathtaking wedding dress that captivates and enchants. Just as the finest ingredients elevate a wedding cake to a new level of delight, each fabric you select adds depth and beauty to your design. As you embark on this journey into luxury wedding fashion, immerse yourself in the exquisite world of sumptuous silks, delicate tulle, and opulent laces. Picture the irresistible touch of silk against the skin or the enchanting shimmer of embroidered tulle as it catches the light. These choices are the crucial foundation for the stunning details that will follow, so make your selections with intention and joy. Your creations deserve nothing less!

When it comes to threads, they are the unsung heroes of your gown. Choosing the right thread not only enhances the beauty of your embroidery and embellishments but also ensures that your hard work shines through. Invest in high-quality, threads that will withstand the test of time. Whether you're handembroidering intricate floral patterns or adding delicate beaded accents, the thread must complement the fabric's drape and texture flawlessly. Don't hesitate to experiment with various weights and finishes, from matte to glossy, to discover the ideal match for your design. Remember, your thread should harmonize with the fabric, creating a stunning symphony of elegance and sophistication that captures attention.

Don't hesitate to explore custom fabric treatments that can really enhance your designs! Just think about a beautiful silk that's been hand-painted or a lace dyed perfectly to match the lovely colors of your wedding dress. These special touches can make your gown truly unique. Have fun with creative textile treatments that add depth and personality,

As you navigate the intricate landscape of fabric selection, it is essential to acknowledge the significance of lining and underlay choices. A gown may present an exquisite exterior, yet it is the interior that confers both comfort and structural integrity. Opt for linings that are not only opulent but also breathable, enabling the bride to traverse her momentous day with grace. Contemplate the incorporation of a silk or satin underlay that offers a sumptuous touch against the skin while providing the requisite support for your design. The appropriate lining not only elevates the silhouette but also ensures that the gown drapes elegantly, achieving the desired hourglass form.

Finally, let's talk about tailoring and fit. A well-fitted gown is a luxurious gown, and the right choice of fabric can significantly impact how the dress hugs the body. Fabrics with a bit of stretch, can provide both comfort and style, conforming to the bride's curves while allowing for movement. Invest time in perfecting your fit techniques, as this is where your design truly shines. A tailored dress that feels like a second skin will leave brides feeling confident and beautiful, ensuring they remember their special day for years to come. So, roll up your sleeves and get creative with your threads and fabrics; the possibilities are truly endless!

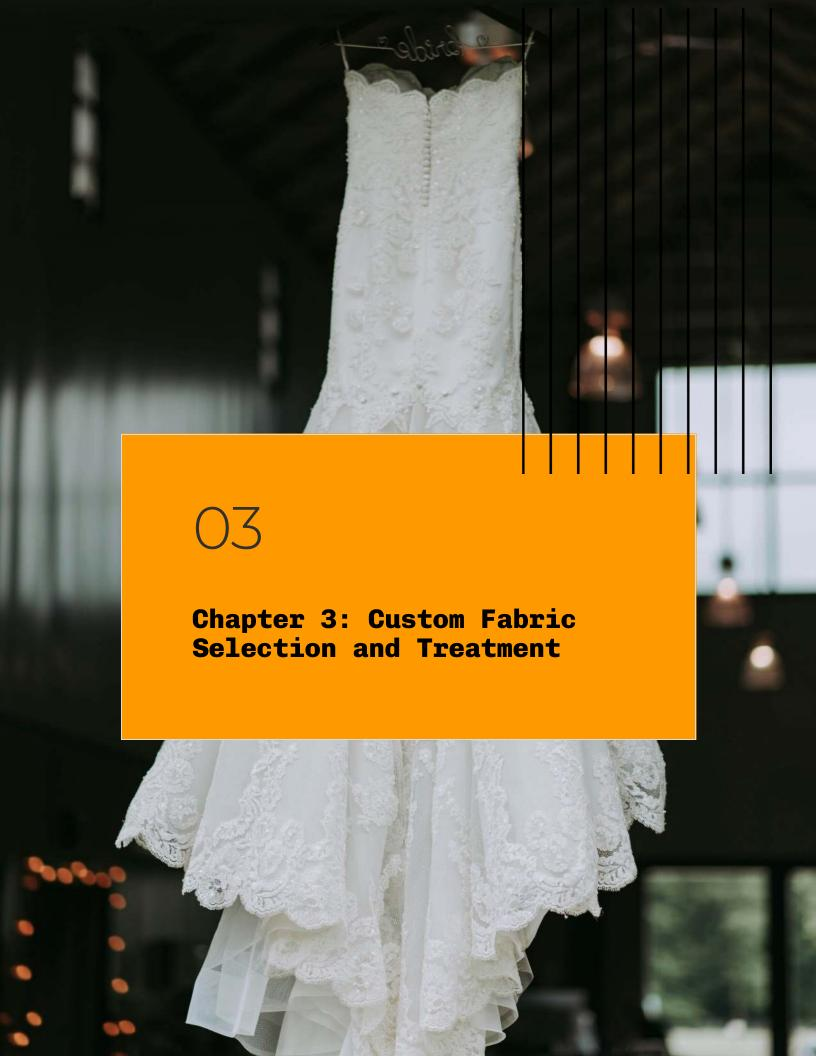
Techniques for Stunning **Embellishments**

When it comes to transforming wedding dresses into extraordinary creations, embellishments are the key element that can elevate a simple gown into a breathtaking work of art. Consider embellishments as the finishing touch—not only visually captivating but also rich with emotion and significance. From hand-stitched floral designs that evoke romance to strategically placed sequins that shimmer beautifully, these details make a bridal gown truly one-of-a-kind. As fashion designers, it's time to tap into your creativity and explore the endless techniques available to create stunning embellishments that will leave brides in awe.

Hand-embroidered detailing is like a love letter stitched into the fabric. It allows for personalization that reflects a bride's personality or heritage. Picture delicate vines weaving across the bodice or intricate lace motifs tracing down the skirt. Using high-quality threads in varying thicknesses can create depth while incorporating beads or crystals adds a luxurious sparkle. Don't shy away from mixing techniques; a little bit of appliqué here and a touch of embroidery there can create a delightful visual narrative. Remember, the key is to balance complexity with elegance—too much can overshadow the gown's beauty, but just the right amount will make it sing. Custom fabric selection and treatment are equally vital players in the embellishment game. Luxurious fabrics like silk or lace provide the perfect canvas for your imaginative designs. Pairing fabrics thoughtfully can create a stunning contrast; imagine soft, flowing silk paired with structured tulle for a gown that flows beautifully while maintaining its shape. Embrace experimentation, for the right combination can yield unexpected and breathtaking results.


Beaded and sequined details are like confetti in the bridal realm—vibrant, celebratory, and incredibly glamorous! When applied thoughtfully, they can accentuate the gown's silhouette, drawing attention to its most flattering features. Choose a variety of sizes and shapes to introduce depth and interest. Mixing matte and shiny finishes can produce a captivating effect, allowing the gown to softly sparkle in different lighting. The beauty of embellishment is in the finer points, so make sure every bead or sequin is carefully positioned, resulting in a seamless and luxurious appearance that feels both upscale and uniquely personal.

Incorporating luxurious linings and underlays can enhance comfort without compromising style, ensuring that every bride feels as good as she looks. By weaving together the past and present, you can create wedding dresses that are not just garments but enchanting stories that brides will cherish forever.



Sourcing Luxurious **Fabrics**

Sourcing luxurious fabrics is an exhilarating adventure that can transform your bridal creations from lovely to legendary. As fashion designers, you know that the fabric is the heartbeat of any gown, especially in the realm of luxury wedding dresses. Imagine walking through a silk-filled market where smooth satins whisper elegance, and delicate lace beckons with the promise of romance. The key to creating a breathtaking bridal gown lies in your ability to find those exquisite materials that not only look stunning but also feel divine against the skin. So grab your fabric swatches and let's dive into the fabulous world of luxurious textiles!



When it comes to fabric selection, think of it as curating a treasure trove where each piece tells a story. Start with the classics: silk, satin, organdy, tulle and lace. These timeless materials form the foundation of luxury. But don't stop there! Explore unique blends and innovative textiles that add depth and character to your designs.

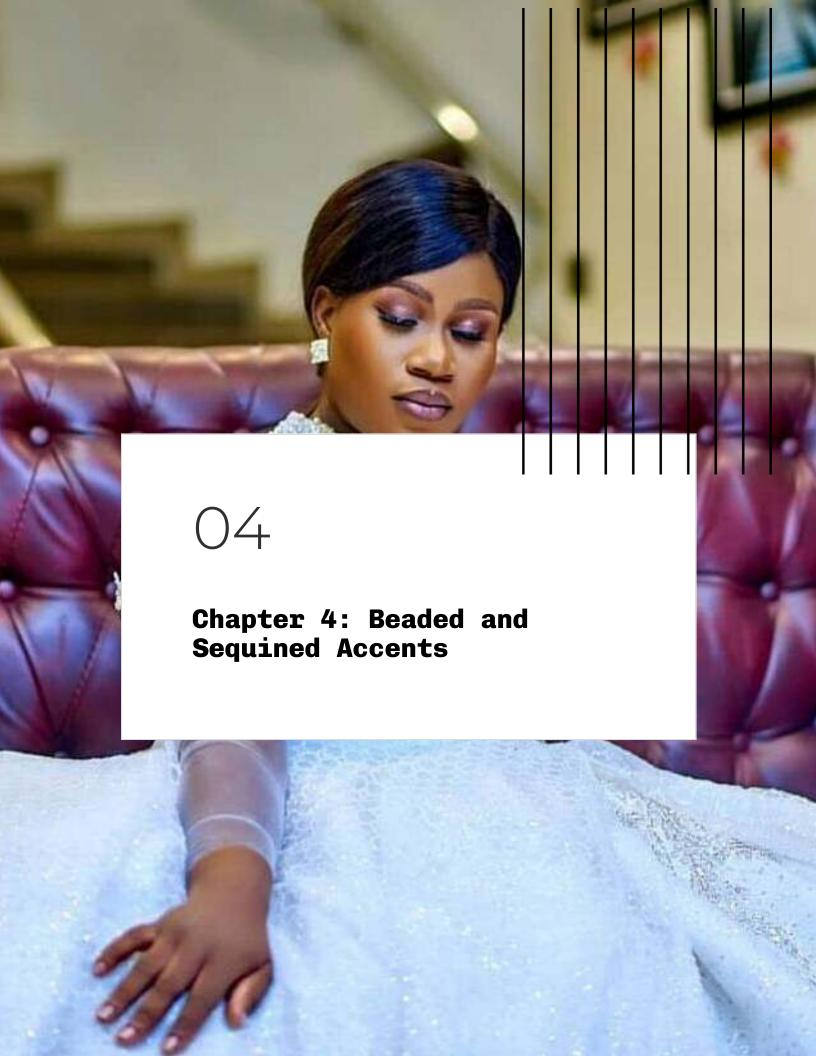
Remember, the fabric you choose should not only enhance your design but also complement the bride's personal style and wedding theme. As you embark on your sourcing journey, keep an eye out for artisanal fabrics that are not widely available. Think about supporting local artisans. These unique finds can set your gowns apart and give them a narrative that resonates with modern brides seeking authenticity. Plus, hand-embroidered detailing and custom treatments can elevate your designs into the realm of the extraordinary, turning a beautiful dress into a wearable work of art. Don't forget the importance of luxurious linings and underlays! The comfort of the bride is paramount, and even the most stunning exterior falls flat if the interior feels scratchy or confining. Look for silk or high-quality cotton linings that provide both comfort and a touch of opulence. Additionally, consider innovative textile treatments like water-resistant fabrics or breathable options that allow for movement and ease throughout the big day. A wellconstructed gown with a thoughtful lining can make all the difference in creating that flawless fit experience every bride dreams of. Lastly, as you gather your luxurious fabrics, keep in mind the finishing techniques that will bring your vision to life. Beaded and sequined accents can add a touch of sparkle, while vintage-inspired techniques can infuse nostalgia into your designs. Play with texture and layering to create depth, and don't be afraid to experiment with unconventional materials. The world of luxury fabrics is your playground—so let your imagination run wild and create wedding dresses that are not just worn, but cherished for generations to come!

Techniques for Fabric Treatment

When it comes to fabric treatment for luxury wedding dresses, the right techniques can transform a simple piece of cloth into a breathtaking masterpiece. Designers must play with textures and finishes to create garments that not only catch the eye but also tell a story. From the moment fabric is chosen, it undergoes a magical metamorphosis through various treatments that enhance its beauty and functionality. Think of this process as a delightful dance between creativity and craftsmanship, where each step brings the designer closer to the wedding gown of dreams.

One of the most captivating techniques involves hand-embroidered detailing. This method allows designers to weave their artistic vision directly into the fabric, creating intricate patterns that add depth and character. Using luxurious threads and embellishments, such as metallic or silk threads, can elevate the gown from beautiful to breathtaking. Encouraging your inner artist to explore various stitches and motifs can lead to unique interpretations that resonate with brides looking for something truly special. The charm of hand embroidery lies in its ability to personalize each gown, making every piece a unique work of art.

Custom fabric selection is another crucial aspect of fabric treatment. Luxury wedding dresses deserve fabrics that not only look stunning but also feel exquisite against the skin. Designers should experiment with a range of natural fibers like silk, lace, and organza, each offering its own unique drape and texture. Pairing these fabrics with innovative treatments such as painting or printing can result in breathtaking effects. Imagine a gown that emerges from a soft blush to a rich, deep hue as the bride moves—now that's a showstopper! The goal is to create an immersive experience for the wearer, where the fabric itself becomes an integral part of their story. Finally, let's not forget the importance of a tailored fit. A gown that feels as good as it looks is paramount for any bride on her special day. Techniques such as strategic boning, luxurious linings, and custom underlays can elevate comfort while ensuring a flawless silhouette. Designers should take the time to understand the intricacies of the body and how the gown interacts with movement. A well-fitted dress not only enhances the bride's confidence but also allows the fabric to flow beautifully, transforming her into the vision she has always dreamed of. In the realm of luxury finishing techniques, the right treatment can turn a lovely gown into an unforgettable experience.



Types of Beads and Sequins

When it comes to elevating wedding dresses to a realm of exquisite luxury, the types of beads and sequins you choose can make all the difference. Think of beads as the tiny jewels that add sparkle and texture, while sequins are the dazzling discs that catch the light with every movement. For the discerning fashion designer, understanding the various options available is essential for creating breathtaking bridal gowns that leave a lasting impression. Let's dive into the delightful universe of beads and sequins, where each choice has the potential to transform a dress from beautiful to utterly enchanting.



First up are the classic glass beads, which have adorned elegant garments for centuries with their unmatched allure. Their clarity and reflective quality exude a timeless charm that enhances intricate hand-embroidered detailing. Imagine using these exquisite beads in a cascading pattern along the neckline or hemline, effortlessly creating a captivating sense of movement and fluidity.

Next, let's talk about sequins—those glittering discs that turn any dress into a statement piece. Whether you opt for matte, shiny, or iridescent sequins, the key is to consider the overall aesthetic of the gown. For a romantic and ethereal look, try layering delicate, sheer sequins over soft fabrics like lace or tulle. This technique not only adds dimension but also creates a magical, fairy-tale effect that every bride dreams of. On the other hand, bold, oversized sequins can create a stunning contrast against luxurious silk, making for a show-stopping entrance as the bride walks down the aisle.

Combining various types of beads and sequins can yield breathtaking results. Imagine incorporating vintage glass beads with contemporary acrylic sequins for a playful yet sophisticated blend. This technique allows for a unique narrative in your design, as each element can tell a story while working harmoniously together. The juxtaposition of textures and finishes can elevate a simple gown into a work of art, appealing to brides seeking something truly individual.

Finally, let's consider the application techniques that can enhance your bead and sequin work. Hand-sewing these embellishments not only ensures precision but also allows for a personal touch that machine work simply can't replicate. Create intricate patterns that follow the gown's lines, or opt for a more spontaneous approach with scattered placements for a whimsical feel. Whichever method you choose, remember that the magic lies in the details. The right beads and sequins, paired with thoughtful application, will transform your bridal creations into luxurious masterpieces worthy of any wedding celebration.


Techniques for Application

In the enchanting world of luxury wedding dresses, mastering the art of application techniques can elevate a gown from beautiful to breathtaking. The first step in this glamorous journey is understanding the intricacies of hand-embroidered detailing. Imagine delicate flowers blooming across the bodice, each stitch telling a love story. Employing a variety of stitches, from satin to French knots, not only adds depth but also transforms the fabric into a canvas of artistry. Fashion designers can play with thread colors and textures, creating layers of dimension that catch the light and the heart. So, grab those embroidery hoops and let your creativity blossom! When it comes to embellishments, beaded and sequined accents reign supreme. These sparkling elements can transform a simple gown into a show-stopping masterpiece. Designers should play with various bead sizes, shapes, and colors, arranging them in unexpected patterns to create movement and intrigue. Sequins can catch the light in the most magical ways, making the bride feel like she's gliding down the aisle in a cascade of stars. Don't shy away from mixing techniques; layering beads over sequins can add an extra dimension that's bound to dazzle. Lastly, achieving a tailored fit is crucial for that flawless wedding dress

experience. Techniques like draping and pattern manipulation are essential in creating a gown that hugs the body in all the right places. Don't forget the importance of luxurious linings and underlays; they not only enhance comfort but also add an element of surprise when the bride twirls. Consider using silk charmeuse or lightweight organza to provide that extra touch of luxury. Each of these details plays a significant role in ensuring the bride feels as beautiful and confident as she looks. In the world of luxury wedding dresses, it's all about the perfect blend of technique, creativity, and a sprinkle of magic.

One of the most exciting aspects of modern fabric treatments is the ability to customize textures that mesmerize. Imagine a gown that features a delicate crinkle silk chiffon that dances with the light, or a plush velvet that beckons to be touched. Innovations like digital printing allow designers to create bespoke patterns that can be subtly integrated into the fabric itself. Think of dreamy watercolors that flow seamlessly across the skirt or intricate lace-like designs that are part of the fabric weave. These treatments not only enhance the visual appeal but also create a multi-sensory experience, with the fabric inviting brides to revel in its luxuriousness.

Hand-embroidered detailing is another cornerstone of exquisite wedding dress finishing. Designers can elevate their creations by incorporating unique patterns and motifs that reflect the bride's personality or heritage. Imagine a gown adorned with delicate floral embroidery that tells a love story, or intricate beadwork that glimmers like stars against the night sky. The beauty of hand embroidery lies in its ability to be both personal and timeless, creating pieces that brides will cherish forever. Each stitch is a labor of love, and modern techniques such as 3D embroidery add depth and dimension, making gowns come alive in a way that feels both current and nostalgic. When it comes to crafting the perfect bridal look, don't overlook the power of vintage-inspired techniques. Modern designers are embracing classic methods like smocking and pintucking to add texture and visual intrigue to gowns. These techniques not only enhance the aesthetic but also provide comfort and fit, allowing for movement without compromising elegance. Pairing these vintage elements with contemporary fabrics creates a unique juxtaposition that speaks to a bride's desire for both tradition and modernity. It's all about balancing the old with the new, ensuring that every gown is a masterpiece that resonates across generations.

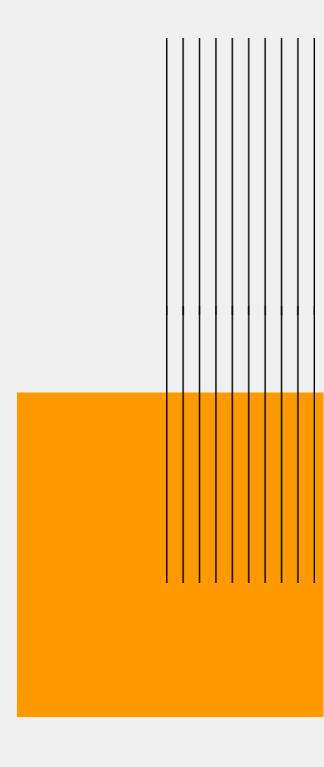


Selecting the Right Linings

Choosing the ideal linings for luxury wedding dresses is akin to finding the perfect dance partner—one that enhances the gown and allows for fluid, graceful movements. Linings offer not just comfort and support but also an additional touch of elegance to your design. As you explore the realm of luxurious linings, consider materials that elevate the overall look. Silks, satins, and delicate tulle can transform your creations, ensuring they feel as stunning on the inside as they look on the outside.

Consider the weight and drape of your chosen fabric. A heavy satin lining can lend body and structure to a flowing chiffon gown, while a delicate silk adds a hint of sensuality to a fitted design. Play with layers to create textures and visual intrigue.

Imagine a soft, slightly shimmery lining peeking out from under a sheer overlay, catching the light and sending a wink of glamour to onlookers. This kind of playful layering can transform a simple silhouette into a captivating piece of art.





Don't overlook the importance of comfort when selecting linings. Your bride should glide through her special day without a hitch. Breathable fabrics like cotton or lightweight silk can make a world of difference, especially in warmer climates. Think of linings as the ultimate secret weapon in your arsenal, ensuring that every bride feels as fabulous as she looks. After all, the true luxury of a wedding dress lies not only in its exterior beauty but in how it feels against the skin.

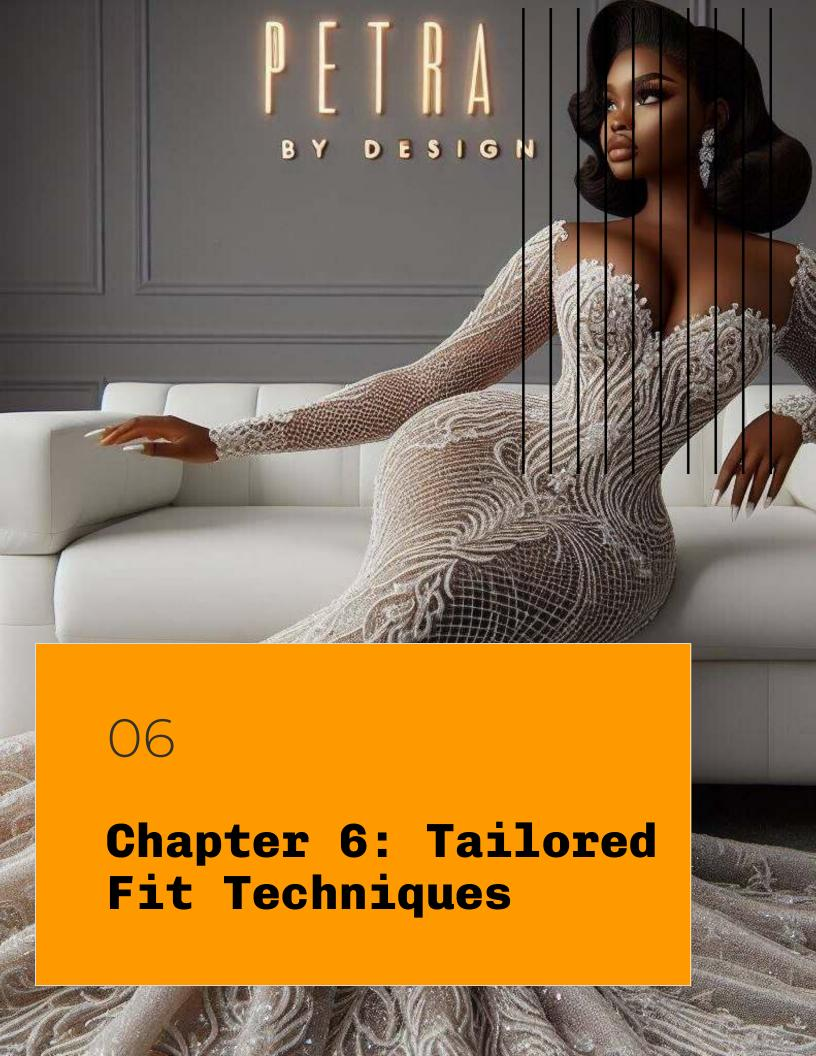
Now, let's talk about color. The right lining can dramatically change the mood of your dress. A soft blush or a dreamy ivory can add warmth and depth to a white gown, while a bold jewel tone can create a stunning contrast, making the bride truly stand out. Don't shy away from experimenting with patterns or textures either—perhaps a delicate floral print or a subtle metallic sheen to surprise and delight. This playful approach to color can transform the ordinary into the extraordinary, captivating everyone who gazes upon the gown.

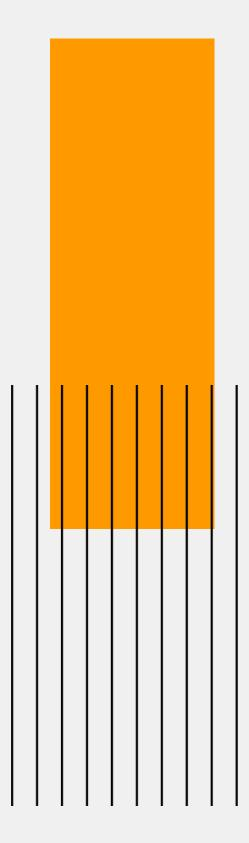
Techniques for Comfort and **Breathability**

When it comes to creating wedding dresses that not only dazzle but also provide a cocoon of comfort, designers must embrace a variety of innovative techniques. Comfort and breathability are essential, ensuring that the bride feels as fabulous as she looks throughout her special day. Consider the magic of breathable fabrics; lightweight silks, cotton blends, and chiffon are ideal for creating a gown that flows elegantly while allowing air to circulate. These materials can be paired with luxurious linings, such as soft silk or modal, which not only enhance the aesthetic but also cradle the body in comfort, making moving, dancing, and celebrating a breeze.

Layering is an art that can elevate both comfort and style. For instance, using a sheer overlay can add depth and dimension while keeping the dress light. Think of it as creating a delicate cloud around the bride. The secret lies in choosing the right underlay—think breathable fabrics that are gentle on the skin. A satin underlay paired with a lace overlay not only creates a stunning visual effect but also ensures that the bride remains cool and comfortable, even during the most emotional moments of her day.

Another fun technique to explore is the strategic placement of vents and slits. These little design elements can transform a gown from stifling to sensational. A well-placed side slit or back vent allows for movement and can even add a touch of flirtation to an otherwise classic silhouette. Pairing these features with a fitted bodice helps to create a tailored look that flatters the bride's figure while ensuring she doesn't feel constricted. After all, who wouldn't want to twirl on the dance floor without worrying about their gown? Finally, the finishing touches are where you can truly let your creativity shine. Consider using luxurious trims, like delicate beaded edges, which can add elegance to seams without adding bulk. Think of these accents as the icing on the cake, enhancing the overall aesthetic while ensuring a seamless fit. With the right combination of techniques, you'll create wedding dresses that embody the perfect balance of luxury and comfort, allowing every bride to enjoy her special day in style and ease.





Understanding Body Shapes

Understanding body shapes is crucial for creating exquisite wedding dresses that not only captivate the eye but also enhance the unique figures of brides. Every bride deserves to feel like a true vision on her special day, and as fashion designers, we have the privilege and responsibility to help her achieve that dreamlike silhouette. Whether she has an hourglass, pear, or any other body shape, each comes with its own distinct beauty and allure. Mastering the art of accentuating these features can transform a gown from simply beautiful to absolutely breathtaking.

Let's dive into the hourglass shape, often considered the epitome of femininity. This shape boasts balanced proportions with a defined waist, making it a canvas for exquisite tailoring. A-line skirts and fitted bodices work wonders here, drawing attention to that enviable waist while allowing for luxurious fabric treatments, such as silk satin or organza, to flow elegantly over curves. Think about handembroidered detailing that hugs the bodice and cascades down the skirt, creating an enchanting visual narrative that highlights the bride's form.

Next up is the pear shape, where the hips are wider than the shoulders. This body shape calls for clever design strategies that emphasize the upper body while softly draping over the hips. A fitted bodice with intricate beaded accents can create a stunning focal point, while a flowing skirt can offer comfort and style. Consider innovative textile treatments that provide structure without adding bulk, allowing brides to feel both comfortable and chic as they glide down the aisle.

For the athletic body shape, marked by a straight silhouette, it's all about creating curves. Designing dresses with layered fabrics, ruffles, or peplums can add dimension and interest. Vintage-inspired techniques, like delicate lace overlays or soft draping, can transform a simple gown into a luxurious piece that enhances femininity and elegance. Don't forget to play with luxurious linings that add comfort and create a smooth fit, making sure the bride feels fabulous from the moment she puts on her dress.

Lastly, let's not overlook the apple shape, characterized by a fuller bust and midsection. The key here is to create a balanced silhouette that draws the eye upward. Opt for V-necklines and empire waists that elongate the torso while allowing for graceful movement. Custom fabric selection can be a game-changer; lightweight, flowy materials can provide structure without sacrificing comfort. Incorporating sequined accents around the neckline can add a touch of sparkle, drawing attention to the face and ensuring the bride shines on her big day.

Understanding body shapes is a playful dance of design, allowing you to tailor each wedding dress to celebrate the bride's individuality. With a keen eye for detail and a flair for luxury finishing techniques, you can create masterpieces that not only fit but also empower brides to embrace their beauty and style. As you refine your skills, remember that each gown tells a story, one that begins with understanding the curves and angles of the magnificent women who wear them.

Techniques for Custom Fit

In the realm of luxury wedding dresses, attaining the ideal fit is truly an art. Custom fitting methods are the essential elements that transform a gown from simple to stunning. Picture a bride gracefully walking down the aisle in a dress that not only showcases her unique style but also perfectly contours her figure. To bring this vision to life, designers need to master the intricacies of fitting, employing innovative techniques that accommodate the distinct shapes of each bride. Whether it's the soft flow of a chiffon overlay or the refined sophistication of satin, knowing how to work with fabric is crucial for creating a custom fit that looks and feels amazing.

One of the most effective techniques for custom fitting is the use of muslins. This time-honored method allows designers to create a prototype of the gown, enabling them to visualize the design and make necessary adjustments before cutting into the final fabric. Muslins not only serve as a practical tool for fitting but also invite creativity. Designers can experiment with different silhouettes, volumes, and embellishments, all while ensuring the final piece embodies the bride's vision. Embracing muslins as part of the design process sets the stage for an exquisite fit, paving the way for a dress that feels tailor-made for its wearer.



Coherent Look

Designing a cohesive look for a wedding dress resembles orchestrating a symphony; each part must harmonize perfectly to achieve a breathtaking outcome. As fashion designers, your goal is to merge exquisite details with luxurious fabrics, ensuring that every aspect enhances the bride's unique story. Start by selecting a primary theme or source of inspiration, such as classic elegance, modern sophistication, or whimsical charm. This theme will serve as the foundation for the elegant layers of your design. Once you have your theme in place, it's time to dive into fabric selection. The choice of material can elevate your design from beautiful to breathtaking. Think about how silk, lace, and organza can play together in a single gown. The interplay of textures adds depth and interest, while also allowing for innovative textile treatments that make the dress truly one-of-a-kind. Remember, a cohesive look doesn't just rely on visual elements; it's about how the fabric feels and drapes on the body. Choose materials that complement each other and enhance the overall silhouette of the dress. Now, imagine infusing your creation with enchanting hand-embroidered detailing that truly showcases your artistry! Picture delicate florals, intricate beading, or vintage-inspired motifs coming to life on your gown. This embroidery doesn't just complement; it elevates your design, seamlessly tying together every element. Choose a color palette that resonates with your vision, allowing the embroidery to enhance the gown's fabric rather than compete with it. This meticulous attention to detail adds an unmistakable touch of luxury, transforming each gown into a treasured heirloom, lovingly crafted to be cherished for generations.

As we embrace beaded and sequined details, view these embellishments as the jewelry for your gown. They should enhance the dress's design while ensuring harmony and balance. Excessive sparkle can detract from the intricate details, so choose placement wisely. Think about accentuating the neckline or emphasizing the waist to highlight the bride's most flattering features. The perfect amount of shimmer not only elevates the dress but also produces a stunning effect as the bride moves, reflecting light and attracting attention.

Finally, don't overlook the importance of a tailored fit. A flawless wedding dress experience is not just about aesthetics; it's about comfort too. Ensure that your design incorporates luxurious lining and underlay options that feel as good as they look. A well-fitted gown allows the bride to move freely, dance joyfully, and bask in the love of her special day. By marrying innovative techniques with timeless elegance, you can create a cohesive look that leaves a lasting impression, making every bride feel like the star of her own fairy tale.

Final Touches that Make a Difference

Final touches are what truly elevate a wedding dress from beautiful to breathtaking. As fashion designers, we understand the importance of every stitch, bead, and embellishment in creating an unforgettable piece. When it comes to luxury wedding dresses, the final touches are often what make the difference between a gown that is merely worn and one that is cherished for a lifetime. So, let's explore some playful yet impactful techniques that can transform your designs into masterpieces.

Preparing for the Big Day: The Final Fittings

Preparing for the big day is an exhilarating time, but for fashion designers, it's a moment that demands precision and creativity, especially during the final fittings. This is where your meticulous work meets the bride's vision, and every detail counts. As you step into the fitting room, it's not just about ensuring the dress fits perfectly; it's about creating an unforgettable experience for the bride. Think of it as the grand finale of a performance where every stitch, bead, and embellishment needs to shine. In these final moments, the magic of hand-embroidered detailing comes to the forefront. This is your chance to bring out the intricate patterns and textures that transform a beautiful gown into a breathtaking piece of art. Whether it's delicate floral motifs or whimsical designs, your craftsmanship should reflect the bride's personality. Encourage her to engage with the details; let her run her fingers over the embroidery and feel the love woven into each thread. This tactile experience will elevate her excitement as she envisions herself walking down the aisle.

Lastly, the tailored fit techniques you employ during these fittings are paramount. This is the moment to fine-tune every seam and ensure the gown hugs her curves perfectly. Discuss the various lining and underlay options that provide both comfort and style. Play with different silhouettes and support structures, allowing the bride to feel confident in her movement. The final fitting isn't just a technical adjustment; it's about building anticipation and excitement. Send her off with a smile, knowing that her dream gown is just about ready to steal the show.

UNDERSTANDING LUXURY FABRICS-A practical guide

The choice of fabric is paramount in crafting a luxury wedding dress.

Fabrics such as silk, satin, lace, and tulle not only contribute to the gown's aesthetic but also affect its drape and silhouette.

Silk: Renowned for its luxurious feel and luster, silk is ideal for creating flowing lines and elegant shapes.

Satin: With its smooth surface and weight, satin provides a stunning shine and structure, perfect for the fitted bodice and flared skirt. - Lace: Often used for overlays and detailing, lace adds romantic charm and intricacy to the design.

Tulle: Lightweight and airy, tulle is perfect for layering and adding volume to the skirt while maintaining a soft appearance. Understanding how to handle these fabrics is essential, as each requires specific care during cutting, sewing, and finishing to maintain its beauty and integrity

Some essential tools and materials

Essential Tools and Materials Equipping yourself with the right tools will make the process of creating a luxury mermaid wedding dress smoother and more efficient. Essential tools include: -

Sewing Machine: A reliable machine with a variety of presser feet for different techniques. - Fabric Scissors: Sharp scissors specifically for fabric to ensure clean cuts. Seam Ripper: For correcting mistakes without damaging the fabric. -

Measuring Tools: A flexible measuring tape, rulers, and French curves for precision.

- Tailor's Chalk: For marking fabric without leaving permanent marks.
- Bias Tape: Used for finishing edges and seams

.

Additionally, having high-quality threads, interfacing, boning, and lace can greatly enhance the final product.

3. Seam Finishing Techniques

French seams are ideal for delicate fabrics, creating a refined finish by enclosing raw edges.

Steps:

- 1. Sew a narrow seam with wrong sides together.
- 2. Trim the seam allowance and press it open.
- 3. Fold the fabric with right sides together and sew again, enclosing the raw edge.

A rolled seam is perfect for lightweight fabrics and sheer overlays, providing a delicate finish.

Steps: 1. Use a rolled hem foot or fold the edge over twice.

2. Stitch close to the fold for a narrow, clean edge.

4. Hem Finishing Techniques

Horsehair Braid Hem, Adding horsehair braid to the hem provides structure and volume, enhancing the mermaid silhouette.

Steps: 1. Sew the horsehair braid onto the hem edge.

2. Fold it under and topstitch or hand stitch to secure it.

Invisible Hem (Blind Hem) An invisible hem offers a seamless appearance, ideal for luxury fabrics.

Steps: 1. Fold the hem allowance and press.

2. Use a blind hem foot to stitch, catching only a few threads for a nearly invisible finish.

5. Linings and Underlinings

Adding a lining not only provides comfort but also improves the gown's drape. Steps: 1. Cut lining fabric to match the dress pattern and assemble separately. 2. Attach the lining at the neckline, armholes, and seams to prevent shifting.

Underlining adds structure and support, enhancing the overall silhouette. Steps: 1. Baste the underlining to the main fabric pieces.

2. Treat them as one during assembly for a cohesive finish.

6. Seam Tape and Binding

Using seam tape and bias binding helps prevent fraying and adds a polished look to exposed seams.

Steps:

- 1. Apply bias binding to raw edges by sandwiching the raw edge within the tape.
- 2. Stitch along the edge for a neat finish.
- **7. Boning and Corsetry** Incorporating boning into the bodice provides support and structure.

Steps:

- 1. Create boning channels by sewing strips of fabric onto the seam allowances.
- 2. Insert the boning into the channels and secure it.

8. Hand-Stitching Techniques

Hand-stitching techniques allow for meticulous finishing, especially on delicate fabrics. Hand-Overcasting. This technique prevents fraying without adding bulk. Steps:

- 1. Use a needle and thread to stitch around the fabric edges.
- 2. Wrap the thread around each stitch to secure it.

Appliqué and Embellishment

Adding lace appliqués or beads enhances the gown's elegance.

Steps: 1. Use small, even stitches to attach embellishments, ensuring they are securely fixed.

9. Invisible Zippers and Closure

Invisible Zipper An invisible zipper provides a seamless look, perfect for luxury gowns.

Steps:

- 1. Use an invisible zipper foot to sew the zipper into the seam, aligning it closely to the edge.
- 2. Press gently to blend it into the fabric.

---Button and Loop Closures

Adding buttons offers a classic bridal look.

Steps: 1. Hand-sew loops on one side of the closure.

2. Sew buttons on the opposite side, ensuring they are aligned.

10. Hem Embellishments

Scalloped Hem Edging, a scalloped hem adds a refined touch to lace or embroidered fabrics.

Steps: 1. Cut along the lace's pattern for a scalloped edge.

2. Hand-sew or use a narrow zigzag stitch to secure it.

Beaded or Embellished Hems, Beaded hems add weight and sparkle to the gown. Steps: 1. Hand-sew beads along the hemline in a pattern or evenly spaced for subtle glamour.


2. Ensure embellishments are securely attached to avoid loss.

Conclusion

Mastering luxury finishing techniques is essential for creating mermaid wedding dresses that not only look stunning but also embody quality craftsmanship.

Each method outlined in this ebook contributes to the garment's beauty, durability, and comfort.

By implementing these techniques, you will elevate your bridal wear designs, ensuring they meet the highest standards of luxury and elegance.



Acknowledgements

Special thanks to the many bridal designers and industry experts who have shared their knowledge and passion for couture fashion. Your contributions have inspired this work and the pursuit of excellence in bridal design.

About the author



Petra is an experienced fashion designer with a focus on bridal couture. Having spent many years in the fashion industry, she is dedicated to crafting stunning wedding gowns that embody elegance and sophistication. In this ebook, Petra intends to offer valuable techniques and insights to assist fellow designers in enhancing their skills.

Reference

- website: www.petrabydesign.com